

# SonoRad V9

**Premium** 

**Versatile Color Dopper** 





## Introducing



SonoRad V9 Premium with innovative RF platform and comprehensive Image processing Image set, SonoRad V9 Premium offers superior Image quality in a wide range of clinical applications.

- Excellent Image Quality
- Advance Image Technology

Versatile Clinical Application

Efficient Workflow





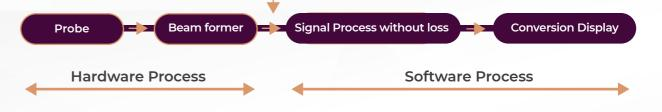
#### **Excellent Image Quality**

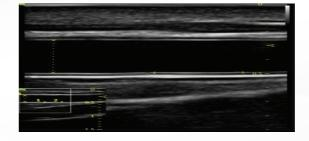
SonoRad V9 Premium is powered by Advanced Imaging Architecture which is backed by Comprehensive Image Processing tools which leads to Superior & Consistent Image quality.

#### **Innovative RF platform**

With Trivitron's Innovative RF Platform, SonoRad V9 Premium can acquire 40 times amount of raw signal for back-end process which represents better resolution and powerful post process capability.

20 bits 50 MSPS



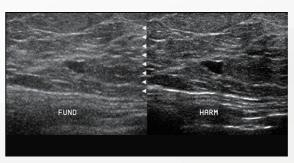






RF Flow-very sensitive to the blood flow with the velocity within 1cm/s

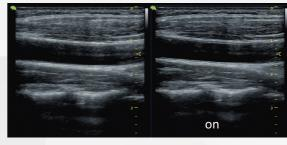
#### **Comprehensive Image Processing Tools**



**Pulse Inversion Harmonic** 



**VFusion** 



VSpeckle



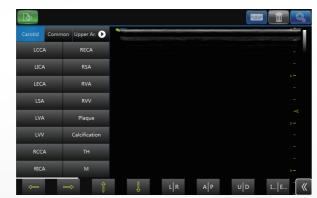
#### Streamlined Workflow

Simple user interface and touch pannel operation makeyou work efficiently everyday

#### **Quick Preset**



#### **Self-defined Workflow**



# **Fast Connectivity**













HDD Bluetooth WiFi

Email

USB

DICOM3.0

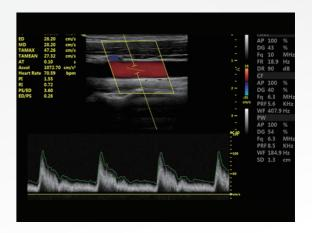
# Intelligent Measurement

# Auto IMT



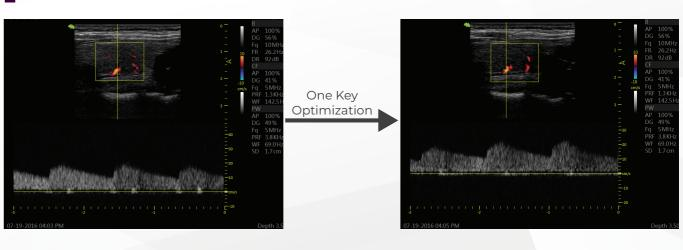
Automatically measure Intima-Media Thickness in interest area and provides the measurement result in easy, fast and accurate approach

# Auto Trace



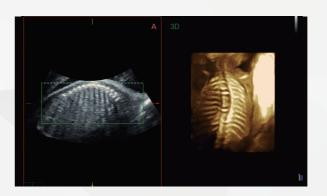
Auto Spectrum envelope trace, whatever live or frozen status and display the measurement items automatically

### **Auto Optimization**



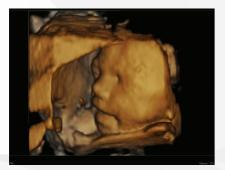
## **4D Imaging**

SonoRad V9 Premium offers high quality 3D/4D images with MCut function, with view of fetal structures from different slices can enhance your diagnostic confidence.





# Flexible Display Format





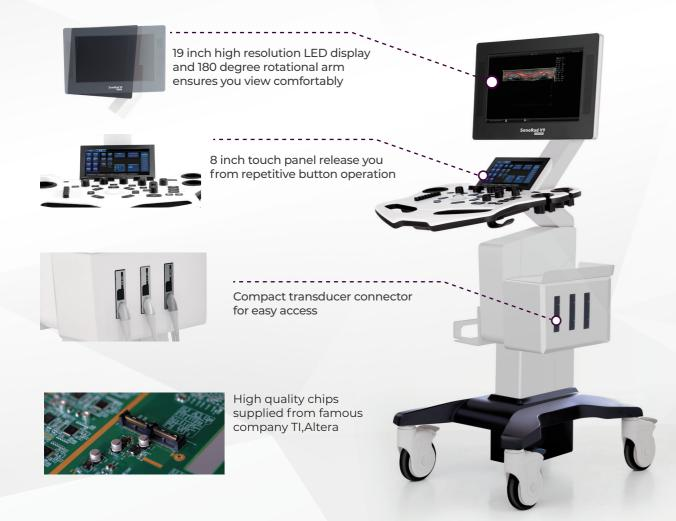


Dual

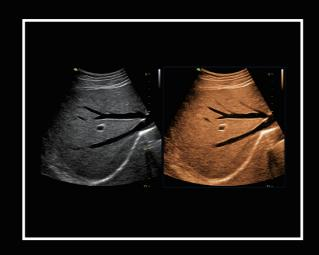


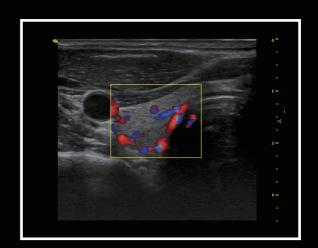
Quad

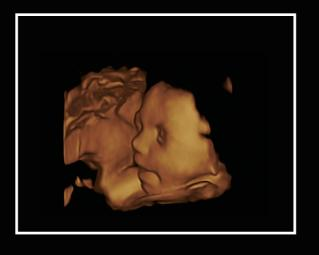
# **Ergonomic Design**

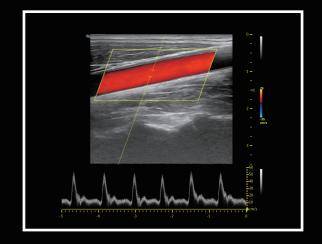


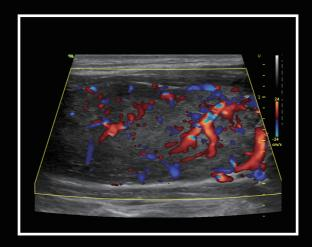
# **Extraordinary Clinical Value**













#### On A Global Mission With A Local Heart

...Speaking your language in 180 countries



\*Please note: Product specifications are subject to change without prior notice owing to product modifications, improvements / up-gradation. Clinical images shown in the brochure are representative only. Actual images may vary based on specifications of the product bought by the customer.





AMTZ Campus, Pragati Maidan, VM Steel Project S0, Visakhapatnam - 530031, Andhra Pradesh, India

+91 98400 80008 leads@trivitron.com | www.trivitron.com









